Life Of Jesus Teaching Resource Download: Word Lesson Activity

www.setapartchild.com

Table of Content

Lesson 1 – Jesus Shows God		Lesson 12—Son Of God	
WWYDLJ Scenario Cards	2	Alphabet Cards	32
Lesson 2 – Jesus Was Born		Hidden Words Cards	33
Narrative Skit	3	Hidden Words Tables	35
Lesson 3 – Jesus Was Dedicated		List of Hidden Words	36
Scattergories Items	7	Lesson 13 – Foretold His Death	
Scattergories Cards	9	Charade Cards	37
Lesson 4 – God Saved Jesus		Lesson 14 – With The Prophets	
Bingo Sheet	12	List of A-Z character	39
Location of Accidents and Difficulty	21	Lesson 16—Cleared The Temple	
Lesson 5 – In The Temple		Acronym Cards	40
Chores Cards	22	Lesson 17—Woman Anointed Jesus	
List of Chores	23	Serve to Please Cards	41
Lesson 6 – John Prepared People		Bookmark Sample	42
Places Cards	24	Lesson 20—Prayer At Gethsemane	
		The Lord's Prayer Song Lyrics	43
Lesson 7 - Jesus Was Baptized		The Lord's Trayer Jong Lyrics	73
Lesson 7 - Jesus Was Baptized Behavior Cards	25	Lesson 21—Jesus Was Betrayed	73
·	25		43
Behavior Cards	25 26	Lesson 21—Jesus Was Betrayed	
Behavior Cards Lesson 8 - Jesus Was Tempted		Lesson 21—Jesus Was Betrayed Exercise Cards	44
Behavior Cards Lesson 8 - Jesus Was Tempted Temptation/Word of God Cards		Lesson 21—Jesus Was Betrayed Exercise Cards Prayer Cards	44
Behavior Cards Lesson 8 - Jesus Was Tempted Temptation/Word of God Cards Lesson 9 – Jesus At Work	26	Lesson 21—Jesus Was Betrayed Exercise Cards Prayer Cards Lesson 22—Jesus In Court	44 45
Behavior Cards Lesson 8 - Jesus Was Tempted Temptation/Word of God Cards Lesson 9 – Jesus At Work Blank chore chart	26	Lesson 21—Jesus Was Betrayed Exercise Cards Prayer Cards Lesson 22—Jesus In Court Animal Cards	44 45 46
Behavior Cards Lesson 8 - Jesus Was Tempted Temptation/Word of God Cards Lesson 9 – Jesus At Work Blank chore chart Lesson 10 – Hometown Rejected Jesus	26 27	Lesson 21—Jesus Was Betrayed Exercise Cards Prayer Cards Lesson 22—Jesus In Court Animal Cards Animal List	44 45 46 48
Behavior Cards Lesson 8 - Jesus Was Tempted Temptation/Word of God Cards Lesson 9 – Jesus At Work Blank chore chart Lesson 10 – Hometown Rejected Jesus Miracles of Jesus	26 27 28	Lesson 21—Jesus Was Betrayed Exercise Cards Prayer Cards Lesson 22—Jesus In Court Animal Cards Animal List	44 45 46 48

I Have Decided to Follow Jesus Song Lyrics 31

WWYDLJ Scenario Cards

Cut along the dotted lines

You and your friends are playing a game at school. And you notice that the new kid in your class is sitting alone by himself. What Would You Do Like Jesus?	You are taking a test and the questions are really hard. The child next to you opens her book for you to copy her answers. What Would You Do Like Jesus?
There is a book that you really want to read, and you stumble over it on the ground in your school. You pick up the book and it has no name in it. What Would You Do Like Jesus?	At the playground, there is only one swing available. Just as you sit on it, another child pushes you off and sits on the swing. What Would You Do Like Jesus?
You go to your friend' house and he decides to watch a movie your parents told you not to watch. You tell your friend that you are not allowed to watch it, but he laughs at you and tells you he won't tell on you. What Would You Do Like Jesus?	Before your mom went out, she told you to tidy your room. You decided to play your video game first, and your grandma visited, cleaned the room and left. Now your mom is back, sees the clean room and tells you what a great job you did. What Would You Do Like Jesus?
While you and your friend were playing, you broke a plate. After your friend left, your mom sees the broken plate and is upset. She asks you who broke the plate. What Would You Do Like Jesus?	You are going into a store, and you see a man coming out who drops a five-dollar. You call out to him, but he doesn't hear you and he gets on the bus. What Would You Do Like Jesus?
As you walk up to your friends, you hear them laughing and making fun of another child. They want you to laugh with them. What Would You Do Like Jesus?	On Christmas morning, you and your sister open your gifts. Your sister gets what she wanted but your gift is not what you told your parents you wanted. What Would You Do Like Jesus?

<u>Scene 1</u>

Characters: Angel Gabriel, Mary, Joseph and Jesus.

Here is Mary and Joseph. Mary is a virgin girl who lives in Nazareth, a town in Galilee. She is engaged to marry Joseph who is from the family of David.

Joseph goes out and Mary is alone. An angel Gabriel comes to her. Mary is very surprise to see him.

Angel Gabriel says, "Greetings! The Lord is with you; you are very special to him."

Wow! Mary is very confused about what the angel says. Mary wonders, "Hmm, what does this mean?"

Angel Gabriel says to Mary, "Don't be afraid, Mary, because God is very pleased with you. Listen! You will become pregnant and have a baby boy. You will name him Jesus."

(Have Jesus come and stand on the other side of you and direct the class attention to him.)

This is Jesus. He will be great. People will call him the Son of the Most High God and the Lord God will make him king like his ancestor David. He will rule over the people of Jacob forever; his kingdom will never end.

(Motion for Jesus to leave and turn the class attention back to Mary and the angel.)

Mary says to the angel, "How will this happen? I am still a virgin."

The angel spread his hands over Mary and answers, "The Holy Spirit will come to you, and the power of the Most High God will cover you. The baby will be holy and will be called the Son of God. God can do anything!"

Mary puts her hands across her chest, nods and says, "I am the Lord's servant. Let this thing you have said happen to me!"

Then the angel goes away. And so does Mary.

<u>Scene 2</u>

Characters: Angel, pregnant Mary, Joseph and Jesus. Props: Throw pillow tied with a sheet for pregnant Mary.

(Have pregnant Mary and Joseph stand on opposite sides of you. Turn the class attention to pregnant Mary)

Everyone look, this is Mary. She is now pregnant just as God told angel Gabriel to tell her. Wow, Isn't God powerful?

(Motion for pregnant Mary to leave and turn the class attention to Joseph.)

Now here is Joseph. Remember he is engaged to Mary. He just learned that Mary is expecting a baby. She is pregnant by the power of the Holy Spirit. He is worried, see him walking up and down, his hand on his chin wondering what to do. Now he is tired from all that thinking, so he lays down to sleep.

Here comes an angel from the Lord to talk to Joseph in his dream. The angel says, "Joseph, son of David, don't be afraid to accept Mary to be your wife. The baby inside her is from the Holy Spirit. She will give birth to a son. You will name him Jesus."

(Have Jesus come and stand on the other side of you and direct the class attention to him.)

This is Jesus. God says for Joseph to give him the name Jesus because he will save his people from their sins.

(Motion for Jesus to leave and turn the class attention back to Joseph and the angel.)

The angel finishes his message and leave.

Then Joseph gets up and goes to bring Mary. He obeys God and marries her.

<u>Scene 3</u>

Characters: Augustus Caesar, servant, people*, hotel keeper, 2 children holding the sheet for the screen, Mary and Joseph.

Optional: Animals*.

Props: Wrapped up doll to be baby Jesus, throw pillow tied with a sheet for pregnant Mary, a sheet to act as a screen.

Augustus Caesar the king calls his servant. He tells his servant that that everyone's name must be put on a list. Then he orders his servant to go to the people in the countries that were under Roman rule.

The servant leaves the king and goes to the people. The servant tells the people what the king ordered. So everyone leaves to travel to their own hometowns to have their name put on the list.

Here comes Joseph and pregnant Mary. They are leaving Nazareth where they live to go to Bethlehem in Judea which is Joseph's hometown. When Joseph and Mary get to Bethlehem, it is time for her to have the baby. Joseph and Mary do not have a house in Bethlehem, so they go to a hotel. Joseph knocks on the door and the hotel keeper answers. The hotel keeper tells him there is no room for them.

Joseph takes Mary with him to a manger where the animals are kept. Mary goes in to have her baby.

(Have Mary go behind the screen to remove the throw pillow and pick up the wrapped baby Jesus doll.)

Here comes Mary with baby Jesus. Both Joseph and Mary are happy that baby Jesus is born.

* - Use as many children as possible for the characters with asterisks (so that every child in the class gets to participate in the skit).

<u>Scene 4</u>

Characters: Angel, shepherds* angel choir*, Mary, Joseph and baby Jesus.

Optional: Sheep*.

Props: Wrapped up doll to be baby Jesus.

That night, some shepherds are sitting out in the fields near Bethlehem watching their sheep. An angel of the Lord appears to them, and the glory of the Lord is shining around them.

The shepherds become very afraid. And the angel says to them, "Don't be afraid. I have some very good news for you—news that will make everyone happy."

The shepherds stop being afraid, and they are getting excited.

The angel continued telling them, "Today your Savior was born in David's town. He is the Messiah, the Lord. This is how you will know him: You will find a baby wrapped in pieces of cloth and lying in a feeding box."

Then a huge army of angels from heaven join the first angel.

All the angels start praising God, saying, "Praise God in heaven, and on earth let there be peace to the people who please him."

The angels leave the shepherds and go back to heaven.

The shepherds say to each other, "Let's go to Bethlehem and see this great event the Lord has told us about."

And the shepherds leave their field.

Here is Mary and Joseph with the baby Jesus. The shepherds come running in. When the shepherds see the baby, they are so excited to see the Savior of the world. And the shepherds started praising God and thanking him for everything they had seen and heard. It was just as the angel had told them.

* - Use as many children as possible for the characters with asterisks (so that every child in the class gets to participate in the skit).

Lesson 3 – Jesus Was Dedicated Scattergories Items					
ACTION	CRAYONS	HAT	RATTLE	TEDDY BEAR	
FIGURE	CRY	HEAD	READ	TEETH	
ARMS	DANCE	HUG	ROBOT	THINK	
BACK	DOLL	KITE	ROCKING	TOES	
BALL	DRESS	KNEES	HORSE	TRAIN	
BALLOON	DRINK	LAUGH	RUN	TRUCK	
BIKE	DRUMS	LEGS	SHIRT	WALK	
BLOCKS	EARS	LISTEN	SHOES	WASH	
BOAT	EYES	LOOK	SHORTS	WATCH	
BOOK	FEET	MOUTH	SHOULDERS	WRITE	
BOTTOM	FINGERS	NECK	SING		
BUY	GIVE	NOSE	SIT		
CAR	GREET	PLANE	SLEEP		
CHEST	HAIR	PUPPET	STAND		
CLAP	HANDS	PUZZLE	STOMACH		
CLEAN	HANDSHAKE	PYRAMID	TALK		

Scattergories Items

The three categories of the scattergories items in ascending alphabetical order:

<u>Parts of my body</u>				
ARMS BACK BOTTOM CHEST	EARS EYES FEET FINGERS	HAIR HANDS HEAD KNEES	LEGS MOUTH NECK NOSE	SHOULDERS STOMACH TEETH TOES
<u>Things I have</u> ACTION	воат	DRUMS	PYRAMID	SHORTS
FIGURES BAG BALL BALLOON BIKE BLOCKS	BOOK CAR CRAYONS DOLL DRESS	HAT KITE PLANE PUPPET PUZZLE	RATTLE ROBOT ROCKING HORSE SHIRT SHOES	TEDDY BEAR TRAIN TRUCK WATCH
<u>Things I do</u>				
BUY CLAP CLEAN CRY DANCE	DRINK GIVE GREET HANDSHAKE HUG	LAUGH LISTEN LOOK READ RUN	SING SIT SLEEP STAND TALK	THINK WALK WASH WRITE

Scattergories Cards

Cut along the dotted lines

ACTION FIGURE	BOOK	СRУ
ARMS	BOTTOM	DANCE
BACK	BUY	DOLL
BALL	CAR	DRESS
BALLOON	CHEST	DRINK
BIKE	CLAP	DRUMS
BLOCKS	CLEAN	EARS
BOAT	CRAYONS	EYES

Life of Jesus Teaching Resource Download: Word Lesson Activity | www.setapartchild.com [9]

Scattergories Cards					
Cut along the dotted lines					
FEET	HEAD	MOUTH			
FINGERS	HUG	NECK			
GIVE	KITE	NOSE			
GREET	KNEES	PLANE			
HAIR	LAUGH	PUPPET			
HANDS	LEGS	PUZZLE			
HANDSHAKE	LISTEN	PYRAMID			
НАТ	LOOK	RATTLE			

- -- -- --

_ _

Scattergories Cards

Cut along the dotted lines

READ	SING	THINK
ROBOT	SIT	TOES
ROCKING HORSE	SLEEP	TRAIN
RUN	STAND	TRUCK
SHIRT	STOMACH	WALK
SHOES	TALK	WASH
SHORTS	TEDDY BEAR	WATCH
SHOULDERS	TEETH	WRITE

Life of Jesus Teaching Resource Download: Word Lesson Activity | www.setapartchild.com [11]

Cut along the dotted lines

	LOCATION OF ACCIDENTS AND DIFFICULTY				
_	В		N	G	0
	CHURCH	LIBRARY	CAR	HOTEL	PLANE
	AIRPORT	ROAD	CAR PARK/PARKING LOT	BUS	TRAIN
	KITCHEN	HOSPITAL	BUS STOP/STATION	POST OFFICE	ANOTHER TOWN/CITY
	STORE/MARKET	BANK	CLASSROOM	BEDROOM	PLAYGROUND
	TAXI	RESTAURANT	LIVING ROOM	AMUSEMENT PARK	HALLWAY

Life of Jesus Teaching Resource Download: Word Lesson Activity | www.setapartchild.com [12]

LOCATION OF ACCIDENTS AND				
	N	G	Ο	
BEDROOM	BUS STOP/STATION	AMUSEMENT PARK	PLANE	
PLAYGROUND	TRAIN	KITCHEN	CHURCH	
STORE/MARKET	ROAD	POST OFFICE	BUS	
HOTEL	BANK	ANOTHER TOWN/CITY	CAR	
RESTAURANT	LIVING ROOM	CLASSROOM	HOSPITAL	
	DI BEDROOM PLAYGROUND STORE/MARKET HOTEL	DIFFICULDIFFICULBEDROOMSTOP/STATIONPLAYGROUNDTRAINSTORE/MARKETROADHOTELBANKLIVING	DIFFICULTY NGBEDROOMSTOP/STATIONAMUSEMENT PARKPLAYGROUNDTRAINKITCHENSTORE/MARKETROADPOST OFFFICEHOTELBANKANOTHER TOWN/CITYRESTAURANTLIVINGCLASSROOM	

Cut along the dotted lines

LOCATION OF ACCIDENTS AND DIFFICULTY					
В		N	G	Ο	
AMUSEMENT PARK	BUS	BUS STOP/STATION	BEDROOM	CAR PARK/PARKING LOT	
CLASSROOM	AIRPORT	HALLWAY	RESTAURANT	KITCHEN	
PLANE	ANOTHER TOWN/CITY	HOSPITAL	CHURCH	POST OFFICE	
STORE/MARKET	ROAD	LIVING ROOM	CAR	BANK	
PLAYGROUND	LIBRARY	TRAIN	HOTEL	TAXI	

Life of Jesus Teaching Resource Download: Word Lesson Activity | www.setapartchild.com [14]

LOCATION OF ACCIDENTS AND DIFFICULTY				
В		N	G	0
HOSPITAL	HALLWAY	BUS STOP/STATION	HOTEL	PLANE
CAR PARK/PARKING LOT	BEDROOM	LIBRARY	KITCHEN	RESTAURANT
AMUSEMENT PARK	POST OFFICE	PLAYGROUND	CLASSROOM	BANK
TRAIN	TAXI	ROAD	AIRPORT	LIVING ROOM
CAR	ANOTHER TOWN/CITY	STORE/MARKET	BUS	CHURCH

LOCATION OF ACCIDENTS AND DIFFICULTY						
В						
BUS	ROAD	CAR	RESTAURANT	ANOTHER TOWN/CITY		
HALLWAY	BANK	BUS STOP/STATION	HOSPITAL	LIVING ROOM		
TAXI	LIBRARY	CAR PARK/PARKING LOT	BEDROOM	HOTEL		
POST OFFICE	PLAYGROUND	KITCHEN	TRAIN	CLASSROOM		
AMUSEMENT PARK	PLANE	STORE/MARKET	CHURCH	AIRPORT		


LOCATION OF ACCIDENTS AND DIFFICULTY						
В						
STORE/MARKET	AMUSEMENT PARK	RESTAURANT	LIVING ROOM	CLASSROOM		
BEDROOM	BANK	TAXI	BUS	POST OFFICE		
HOTEL	PLANE	PLAYGROUND	TRAIN	LIBRARY		
HOSPITAL	CAR	ANOTHER TOWN/CITY	HALLWAY	KITCHEN		
CHURCH	BUS STOP/STATION	CAR PARK/PARKING LOT	AIRPORT	ROAD		

LOCATION OF ACCIDENTS AND DIFFICULTY						
B						
KITCHEN	CAR PARK/PARKING LOT	ANOTHER TOWN/CITY	HALLWAY	ΤΑΧΙ		
RESTAURANT	TRAIN	PLAYGROUND	LIVING ROOM	PLANE		
AIRPORT	BANK	CLASSROOM	STORE/MARKET	AMUSEMENT PARK		
ROAD	HOSPITAL	HOTEL	LIBRARY	POST OFFICE		
CHURCH	BUS	BUS STOP/STATION	BEDROOM	CAR		

LOCATION OF ACCIDENTS AND DIFFICULTY						
В						
PLANE	POST OFFICE	TRAIN	ANOTHER TOWN/CITY	CHURCH		
LIBRARY	BANK	BUS STOP/STATION	BUS	BEDROOM		
HOTEL	AIRPORT	HALLWAY	ROAD	LIVING ROOM		
STORE/MARKET	HOSPITAL	AMUSEMENT PARK	RESTAURANT	CAR PARK/PARKING LOT		
ΤΑΧΙ	CLASSROOM	CAR	PLAYGROUND	KITCHEN		

Use this randomly generated list as your call list when playing the game. There is no need to say the BINGO column name. Pláce some kind of márk (like an X, a checkmárk, a dot, tally mark, etc) on each cell as you announce it, to keep track. You can also cut out each item, place them in a bag and pull words from the bag.

Call List



Location of Accidents and Difficulty

CLASSROOM	POST OFFICE
HALLWAY	BANK
PLAYGROUND	HOTEL
STORE/MARKET	LIBRARY
CHURCH	BUS STOP/STATION
LIVING ROOM	AMUSEMENT PARK
BEDROOM	PLANE
KITCHEN	CAR
CAR PARK/PARKING LOT	TAXI
ROAD	TRAIN
AIRPORT	BUS
HOSPITAL	ANOTHER TOWN/CITY
RESTAURANT	

Lesson 5 – In The Temple

Chores Cards

BRUSH HAIR	FEED THE DOG	SET THE TABLE
BRUSH TEETH	FEED THE FISH	SWEEP FLOORS
CLEAN ROOM	GET DRESSED	TAKE A SHOWER
CLEAN THE TOILET	IRON CLOTHES	VACUUM THE CARPET
CLEAN WINDOWS	MAKE BED	WASH DISHES
DO HOMEWORK	MOP THE FLOOR	WASH THE CAR
DO LAUNDRY	PACK SCHOOL BAG	WATER PLANTS
EMPTY THE TRASH	PICK UP TOYS	

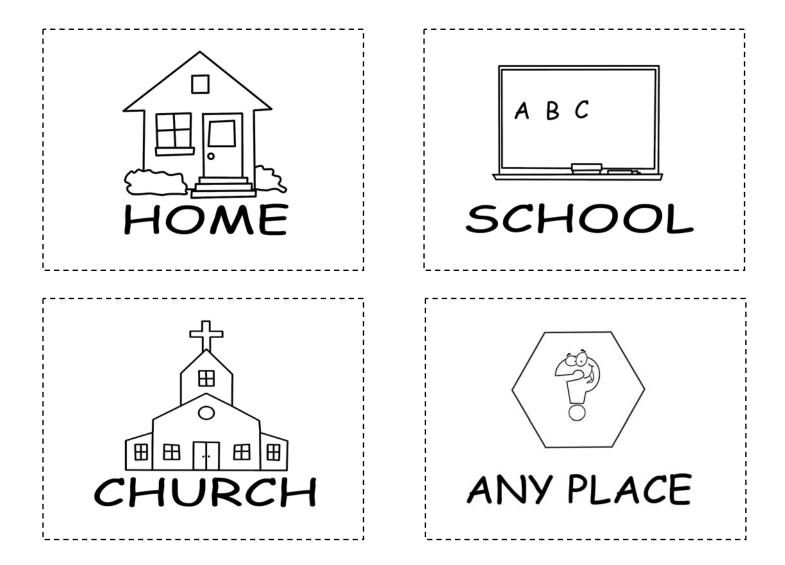
Lesson 5 – In The Temple

List of Chores

BRUSH HAIR	MAKE BED
BRUSH TEETH	MOP THE FLOOR
CLEAN ROOM	PACK SCHOOL BAG
CLEAN THE TOILET	PICK UP TOYS
CLEAN WINDOWS	SET THE TABLE
DO HOMEWORK	SWEEP FLOORS
DO LAUNDRY	TAKE A SHOWER
EMPTY THE TRASH	VACUUM THE CARPET
FEED THE DOG	WASH DISHES
FEED THE FISH	WASH THE CAR
GET DRESSED	WATER PLANTS

IRON CLOTHES

Places Cards



Behavior Cards

POLI	те	KIND)
Say please and thank you.		Say kind words t	o others.
Say excuse me or raise your hand.		Do nice things fo	or others.
·	i ,	۰	
HONEST		OBEY	,
Speak the	truth.	Obey your pa	rents.
Say sorry when y	ou are wrong.	Listen to the rules.	
SH		IARE	
	Share your th	ings with others.	
Take		e turns.	

Temptation/Word of God Cards

Cut along the dotted lines

STEAL—to take what does not belong to you.

Whoever has been stealing must stop it and start working. They must use their hands for doing something good. Then they will have something to share with those who are poor. **Ephesians 4:28 (ERV)**

CHEAT—to act unfairly to get something.

It may seem to be a good thing to get something by cheating, but in the end, it will be worth nothing. **Proverbs 20:17 (ERV)**

ENVY—to want something that belongs to another person.

You want things, but you don't get them. So you kill and are jealous of others. But you still cannot get what you want. So you argue and fight. You don't get what you want because you don't ask God. Or when you ask, you don't receive anything, because the reason you ask is wrong. You only want to use it for your own pleasure. **James 4:2-3 (ERV)**

LIE—to not tell the truth.

So you must stop telling lies. "You must always speak the truth to each other," because we all belong to each other in the same body. **Ephesians 4:25(ERV)**

GOSSIP—to say bad things about others.

When you talk, don't say anything bad. But say the good things that people need—whatever will help them grow stronger. Then what you say will be a blessing to those who hear you. **Ephesians 4:29 (ERV)** Lesson 9 – Jesus At Work

Blank chore chart

Cut along the dotted lines



Life of Jesus Teaching Resource Download: Word Lesson Activity | www.setapartchild.com [27]

Miracles of Jesus

- Jesus Heals a Centurion's Paralyzed Servant in Capernaum—Matthew 8:5-13, Luke 7:1-10
- Jesus Heals a Paralytic Who Was Let Down from the Roof—Matthew 9:1-8, Mark 2:1-12, Luke 5:17-26
- Jesus Raises a Widow's Son from the Dead in Nain—Luke 7:11-17
- Jesus Raises Jairus' Daughter Back to Life—Matthew 9:18, 23-26, Mark 5:21-24, 35-43,
- Luke 8:40-42, 49-56
- Jesus Feeds 5,000 Plus Women and Children—Matthew 14:13-21, Mark 6:30-44, Luke 9:10-17, John 6:1-15
- Jesus Heals a Man Born Blind by Spitting in His Eyes—John 9:1-12
- Jesus Restores Sight to Bartimaeus in Jericho—Matthew 20:29-34, Mark 10:46-52, Luke 18:35-43
- Jesus Heals a Woman Who Had Been Crippled for 18 Years—Luke 13:10-17
- Jesus Cleanses Ten Lepers on the Way to Jerusalem—Luke 17:11-19
- Jesus Walks on Water—Matthew 14:22-33, Mark 6:45-52, John 6:16-21

News Reporting Example

John 2:1-11 Jesus Turns Water into Wine at the Wedding in Cana.

Newscaster: Our next news item is on how Jesus turned water into wine at a wedding in Cana. Jesus and His followers were invited to the wedding. And so was Jesus' mother, Mary. At the wedding there was not enough wine, so Jesus' mother said to him, "They have no more wine." Jesus saw that there were six large empty stone water pots nearby. So Jesus called the servants and said to them, "Fill the water pots with water." So the servants filled them to the top.

Then Jesus said to them, "Now dip out some water and take it to the man in charge of the feast." The servants did what Jesus said. Then the man in charge tasted it, but the water had become wine. He called the bridegroom and said to him, "People always serve the best wine first. But you have saved the best wine until now." This was the first of all the miracles Jesus did.

Now let's go to our reporter who is in Cana at the wedding venue.

Reporter: Hi. My name is ... and I am here at the wedding venue where Jesus turned water into wine. Standing with me is ... one of the servants who filled the water pots with water. Please tell our viewers what happened exactly.

Servant: There were a lot of guests at the wedding and our master did not buy enough wine, so we ran out of wine to serve the guests. As I was talking with the other servants about what we should do next, there was a woman standing next to us listening. Then she told us not to worry that she will do something to help. She left and came back with Jesus and she told us to do whatever He tells us. I thought He was going to give us money to buy more wine. Imagine my surprise when he tells us to fill the water pots with water.

Reporter: Did you know what Jesus was going to do with the water pots filled with water?

Servant: No, none of us had any idea.

Reporter: When He told you to take some water to the man in charge of the feast, what did you think?

Servant: I thought Jesus was crazy. But I am a servant, so I had to obey Him and do what I was told.

Reporter: So when did you know that Jesus had turned the water into wine?

Servant: When the master of ceremony drank from the cup and told the bridegroom that he had saved the best wine for now. I couldn't believe what I was hearing, I had to taste the "water" for myself. It was the best wine I ever had. It is a miracle!

Reporter: What do you think about the miracle?

Servant: I think that Jesus is the best!

Reporter: Viewers, you have heard from ... one of the servants at the wedding event.

Miracles of Jesus Cards

	4
Jesus Heals a Centurion's Paralyzed Servant in Capernaum	Jesus Heals a Man Born Blind by Spitting in His Eyes
Matthew 8:5-13, Luke 7:1-10	John 9:1-12
Jesus Heals a Paralytic Who Was Let Down from the Roof	Jesus Restores Sight to Bartimaeus in Jericho
Matthew 9:1-8, Mark 2:1-12, Luke 5:17-26	Matthew 20:29-34, Mark 10:46-52, Luke 18:35-43
Jesus Raises a Widow's Son from the Dead in Nain	Jesus Heals a Woman Who Had Been Crippled for 18 Years
Luke 7:11-17	Luke 13:10-17
Jesus Raises Jairus' Daughter Back to Life	Jesus Cleanses Ten Lepers on the Way to Jerusalem
Matthew 9:18, 23-26, Mark 5:21-24, 35-43, Luke 8:40-42, 49-56	Luke 17:11-19
Jesus Feeds 5,000 Plus Women and Children	Jesus Walks on Water
Matthew 14:13-21, Mark 6:30-44, Luke 9:10-17, John 6:1-15	Matthew 14:22-33, Mark 6:45-52, John 6:16-21

I Have Decided to Follow Jesus Song Lyrics

I have decided to follow Jesus; I have decided to follow Jesus; I have decided to follow Jesus; No turning back, no turning back. Though I may wonder, I still will follow; Though I may wonder, I still will follow; No turning back, no turning back.

The world behind me, the cross before me; The world behind me, the cross before me; The world behind me, the cross before me;


No turning back, no turning back. Though none go with me, still I will follow; Though none go with me, still I will follow; Though none go with me, still I will follow;

No turning back, no turning back. Will you decide now to follow Jesus? Will you decide now to follow Jesus? Will you decide now to follow Jesus? No turning back, no turning back.

Source: Musixmatch

Lesson 12-Son Of God

Alphabet Cards



Life of Jesus Teaching Resource Download: Word Lesson Activity | www.setapartchild.com [32]

Lesson 12-Son Of God

Hidden Words Cards

Cut along the dotted lines

ABRAHAM	CHICKEN	FISH	
BEAR	DANIEL	FOOT	
BIRD	DAVID	GREEN	
BLACK	DOG	HAIR	
BLUE	EARS	HAND	
BROWN	ESTHER	HEAD	
CAT	EYES	JOSEPH	

Life of Jesus Teaching Resource Download: Word Lesson Activity | www.setapartchild.com [33]

Lesson 12-Son Of God

Hidden Words Cards

LEG	NOSE	RABBIT		
LION	ORANGE	RED		
MARY	PAUL	RUTH		
MONKEY	PIG	SHOULDERS		
MOSES	PINK	WHITE		
MOUTH	PURPLE	YELLOW		
NOAH				

Hidden Words Tables

Hidden Words Table

#	BIBLE NAMES	ANIMALS	BODY PARTS	COLORS
1	DANIEL	CHICKEN	SHOULDERS	BROWN
2	RUTH	MONKEY	NOSE	RED
3	MOSES	DOG	HAIR	WHITE
4	PAUL	BIRD	LEG	BLUE
5	JOSEPH	PIG	FOOT	BLACK
6	ESTHER	RABBIT	EARS	YELLOW
7	DAVID	LION	HAND	PINK
8	MARY	CAT	MOUTH	GREEN
9	ABRAHAM	BEAR	HEAD	PURPLE
10	NOAH	FISH	EYES	ORANGE

Blank Hidden Words Table

#	BIBLE NAMES	ANIMALS	BODY PARTS	COLORS
1		-		
2				
3				
4				
5				
6				
7				
8				
9	-			
10				

Lesson 12—Son Of God					
	List of Hidden Words				
ABRAHAM	FISH	NOSE			
BEAR	FOOT	ORANGE			
BIRD	GREEN	PAUL			
BLACK	HAIR	PIG			
BLUE	HAND	PINK			
BROWN	HEAD	PURPLE			
CAT	JOSEPH	RABBIT			
CHICKEN	LEG	RED			
DANIEL	LION	RUTH			
DAVID	MARY	SHOULDERS			
DOG	MONKEY	WHITE			
EARS	MOSES	YELLOW			
ESTHER	MOUTH				
EYES	NOAH				

Charade Cards		
Cut along the dotted lines		
BUY	DRINK	LIFT
CLAP	EAT	LISTEN
CLEAN	FLY	LOOK
COOK	GIVE	OPEN
CRY	GREET	PHONE
DANCE	HUG	PLAY
DRAW	LAUGH	READ

Life of Jesus Teaching Resource Download: Word Lesson Activity | www.setapartchild.com [37]


Charade Cards		
Cut along the dotted lines		
RUN	STAND	TYPE
SING	TALK	WALK
SING	THINK	WASH
SIT	THINK	WRITE
SLEEP	THROW	

List of A-Z character

A	F	κ	Р	U
ACTIVE	FAITHFUL	KIND	PATIENT	UNDERSTANDING
ATTENTIVE	FRIENDLY	KNOWLEDGEABLE	POLITE	UNIQUE
ATTRACTIVE	FUNNY		PUNCTUAL	UNSELFISH
		L		
В	G	LOVELY	Q	V
BRAVE	GENTLE	LOVING	QUICK	VICTORIOUS
BRIGHT	GIVING	LOYAL		
BRILLIANT	GOOD		R	W
		Μ	RELIABLE	WARM
С	н	MAGNIFICENT	RESPECTFUL	WISE
CARING	ΗΑΡΡΥ	MANNERED	RESPONSIBLE	WONDERFUL
CHEERFUL	HARDWORKING	MOTIVATED		
COURAGEOUS	HONEST		S	×
		N	SINCERE	EXCITING
D	I	NEAT	STRONG	
DEDICATED	IMAGINATIVE	NICE	SWEET	У
DEPENDABLE	INTELLIGENT			YOUTHFUL
DISCIPLINED	INTERESTING	0	т	
		OBEDIENT	TALENTED	Z
E	J	ORGANIZED	THOROUGH	ZEALOUS
EAGER	JOYFUL	OUTGOING	TRUSTWORTHY	
ENERGETIC				

ENCOURAGING

Acronym Cards



Life of Jesus Teaching Resource Download: Word Lesson Activity | www.setapartchild.com [40]

Serve to Please Cards



Bookmark Sample



The Lord's Prayer Song Lyrics

Our father

Who art in heaven

Hallowed be thy name

Thy kingdom come

Thy will be done

On earth as it is in heaven

Give us this day our daily bread

And forgive us our debts

As we forgive our debtors

And lead us not into temptation

But deliver us from evil

For thine is the kingdom

And the power

And the glory

Forever

Amen

Forever and ever

Amen


Amen

Source: iCharacter.

Exercise Cards

BALANCE ON LEFT FOOT TO THE COUNT	JUMPING JACK	SQUATS
BALANCE ON RIGHT FOOT TO THE COUNT	LEFT FOOT HOP	STAND TIP TOES TO THE COUNT
CLAP	MARCH IN PLACE TO THE COUNT	STOMP YOUR LEFT FOOT
CLAP HANDS OVER HEAD	PUSH UPS	STOMP YOUR RIGHT FOOT
CRISSCROSS - HANDS TO SHOULDERS	RAISE ALTERNATE KNEES	TOUCH ELBOWS TOGETHER
CROW LIKE A ROOSTER	RIGHT FOOT HOP	TOUCH TOES
HOLD LEFT KNEE UP TO THE COUNT	RUN IN PLACE TO THE COUNT	TOUCH YOUR NOSE
HOLD RIGHT KNEE UP TO THE COUNT	SHAKE YOUR WHOLE BODY TO THE COUNT	TWIST YOUR BODY TO THE SIDES
JUMP	SHOUT HALLELUJAH	Note - Exercises that have TO THE COUNT are to be done while the children count to 3 or 30 based on the tossed coin side.

Prayer Cards



Lesson 22—Jesus In Court Animal Cards		
Cut along the dotted lines		
ANT	CHAMELEON	ELEPHANT
BAT	СНЕЕТАН	FROG
BEAR	CHICKEN	GOAT
BEE	COW	HORSE
BUTTERFLY	DOG	LION
CAMEL	DONKEY	MOLE
CAT	DUCK	MOUSE

_ _ _ _

Lesson 22—Jesus In Court Animal Cards			
	Cut along the dotted lines		
OCTOPUS	RABBIT	SPIDER	
OSTRICH	REINDEER	SQUIRREL	
OWL	SHARK	TURKEY	
PARROT	SHEEP	WHALE	
PIG	SNAIL		
PIGEON	SNAKE		

Lesson 22—Jesus In Court		
Animal List		
DUCK	PIGEON	
ELEPHANT	RABBIT	
FROG	REINDEER	
GOAT	SHARK	
HORSE	SHEEP	
LION	SNAIL	
MOLE	SNAKE	
MOUSE	SPIDER	
OCTOPUS	SQUIRREL	
OSTRICH	TURKEY	
OWL	WHALE	
PARROT		
PIG		
	Animal List DUCK ELEPHANT FROG GOAT HORSE LION MOLE MOUSE OCTOPUS OSTRICH OWL PARROT	

List of Questions

Does it eat other animals?

Does it eat plant?

Does it fly?

Does it live in a house?

Does it live in the forest?

Does it live on the farm?

Does it swim?

Does it walk on four legs?

Does it walk on two legs?

Is it a big animal?

Is it a bird?

Is it a fish?

Is it a land animal?

Is it a pet?

Is it a water animal?

Is it an insect?